


# **STEELMASTER SMR**



The Revolutionary Rotating Gauges For Hot and Cold Rolling & Quality Control

The rotating SMR gauges from ZUMBACH are a new generation and concept of optical gauges for hot rolled rod and bar as well as for Quality Control. They bring completely new possibilities and solutions with high measuring performance. The SMR models are mechanically simple and very robust.

# **Outstanding Advantages**

- Extremely fast: Up to 6000 measurements/s
- Rotates at high speed and measures along a shorter "spiral"
- Fully contact-free transmission of signals and power
- No need for compressed and instrument air
- Can work alternatively in static or orientable mode, with up to 6000 measurements/s
- Multi axes scanning: 1, 2 or 3 laser heads fully synchronised
- It can measure all shapes detecting faults and irregularities
- With 3 heads it only needs 60° of rotation to complete 1 full profile, i.e. up to 10 profiles/s at max. rotational speed
- Calibrated Single Scan (CSS); each scan = 1 calibrated measurement
- EPM (Enhanced Profile Measurement) for asymmetric, polygonal or any irregular shape
- FPS (Full Profile Synthesis) function for GT, DT and RONt (ISO). This is essential for setting of 3 roll blocks and roundness definition
- The large clearance and only one overdimensioned bearing means no heat problems and unlimited lifetime
- No wear Maintenance overall is "close to zero" and very easy to complete
- Immune to environmental conditions

### APPLICATIONS

## **SMR: The Solution for Many Problems!**

Thanks to the fast measuring rates and the high resolution, the SMR concept is the perfect solution for high precision dimension measurement as well as for fault detection in both radial and axial direction.

- Hot rolling Round rod, bar, rebar
- Hot rolling Non-round rod and bar




• Quality control (cold) – Black and bright bar



### GAUGE VERSIONS.


SMR 100-S1 / SMR 160-S1
 1-axis versions.

 For round and non-round products.




SMR 100-S2 / SMR 160-S2
 2-axis versions.

 For round and non-round products; 2 times faster than the 1 axis versions.



SMR 100-S3 / SMR 160-S3
 3-axis versions.

 Recommended for 3-roll blocks or for any asymmetric shape deviation from round.



The mechanical concept and the basic elements are mostly the same as in the well proven oscillating gauges of the SMO series. Instead of power and signal transmission by a special cable solution, everything is now transmitted totally without contact. The rotating SMR models can be fitted with 1, 2 or 3 laser heads (axes). With 2 or even 3 heads, a full profile is generated after only 90 or 60 degrees respectively of the rotation. This means up to 10 full profiles/s.

For non-round bars such as squares, hexagons, flats etc., the optional PROFILE software provides the respective processing and screens.

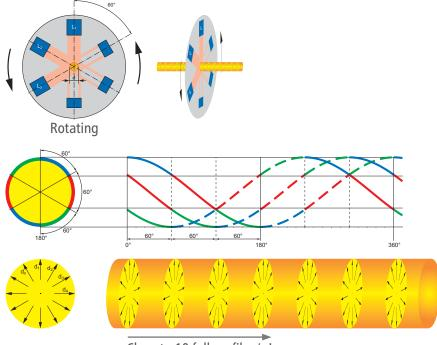
Any SMR can be combined with other gauge models in a MULTIGAUGE system. The SMR is the ideal gauge for high speeds and when short faults anywhere around the 360° periphery must be detected.

# **Rotating Mode**

The rotating mode provides the full profile at a high update rate, including the absolute values for diameter and roundness, plus shape, faults and irregularities. The following explanations relate to 3-axis versions:

Three ODAC laser heads, mounted under 60°, rotate continuously at close to 100 rpm and take 3 x 2000 measurements/s in a synchronous mode. This means approx. 10 measurements per degree, i.e. any irregularities like seams, overfills / underfills etc. are captured.

The periphery is divided into 2 x 3 segments. The software attributes then all arriving readings to the respective segments and a full profile is generated after only 60 degrees of rotation; this means close to 10 full profiles per second.



Close to 10 full profiles/s!

### **Static Mode**

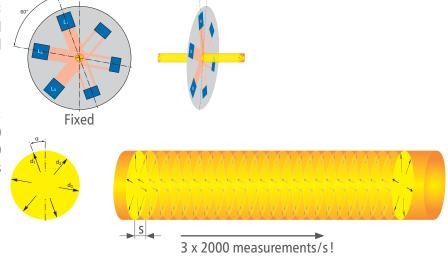
This mode provides extensive information and high resolution in an axial (longitudinal) direction.

The rotating disk with the 3 ODAC heads can be positioned in a programmable, fixed orientation  $\alpha$ .

The bar is measured under 3 fixed axes  $d_1$ ,  $d_2$  and  $d_3$  at  $3 \times 2000$  measurements/s or totally 6000 measurements/s. This means an extremely short distance "s" between the measurements.

#### Examples:

At  $100 \text{ m/s} \rightarrow \text{s} = 50 \text{ mm}$ At  $10 \text{ m/s} \rightarrow \text{s} = 5 \text{ mm}$ 



# Measuring Unit with ODAC® Diameter Measuring Heads



A robust, welded structure ensures protection of the laser heads against dust, scale, splashes and heat.

- Drive system for up to 100 rpm
- Fully contact-free power and signal transmission
- Easy exchangeable protection glasses
- Temperature control system
- Diagnostic outputs for checking the video signals
- Cooling for OD's up to approx. 30 mm (1.2 in.) by air only.
  Over 30 mm (1.2 in.) additional water cooling is required.

ODAC® 100 / 160 high-tech laser measuring heads (inside the measuring unit)

- 1 emitter + 1 receiver for each head
- Fully synchronized scanning between the heads
- Principle: Laser scanning, 2000 measurements/s
- Calibrated Single Scan (CSS)
- Light source: Solid state laser, class II

#### Filter / Blower Unit GE 5-2



Providing filtered air at high volume to purge the laser shutter and for general cooling of the measuring unit. 3 kW, 1350 m<sup>3</sup>/h (47,600 cu. ft./h).

# **Local Processing and Operation Unit LPO**



It forwards all pre-filtered measured values and transmits the data via a single fibre optic cable to the main control unit CPO.

- Inputs for mains supply, measuring unit, pyrometer (optional)
- PLC controller
- Built-in cooling unit

# **Central Control and Operating Unit CPO**



For up to 4 measuring units of the SMR (rotating), SMO (oscillating) or SMS (static) models.

- Industrial embedded PC without fan in a 19" drawer (height = 8HU).
  Operating system on solid state disk, i.e no need for UPS unit (fail safe).
- Inputs/outputs: VGA for screen/keyboard/mouse, fibre optic connection to LPO unit, ETHERNET for customer (TCP/IP), USB for printer or other peripherals, RS-422 for giant displays, relay outputs for alarm etc., digital inputs (8) and outputs (4)

### **Software – Basic & Optional Packages**



The sophisticated STEELMASTER software packages guarantee high flexibility in general, future safe upgrading, case specific solutions, personalized configurations, connectivity, process transparency.

### ACCESSORIES

**Remote repeater screen** for mounting and operation up to 150 m (490 ft.) • **Remote giant display** (2, 3 or 4 groups of 5 digits) • **Pyrometer** for conversion to cold values (20°C / 68°F) • **Traversing system** for positioning or withdrawing of the measuring unit • **Air cooler or heater** for cooling and/or heating of blower air • **Water cooling system** (heat shield with circulating water) for product diameters exceeding 30 mm (1.2 in.).

# **Basic Software Package**

The basic package features all functions for round products:

- Start and end suppression
- Calculation of diameters, height, width, diagonals
- Display of mean value, min., max., ovality
- Hot and / or cold values
- Min. / max. alarms
- Head and tail scrap length indication
- Personalized screens
- Statistics, printed reports
- Optional software extensions
- 10 major languages; others on request
- Section, trend screens
- Split screens (MULTIGAUGE)
- Configuration, calibration screens

# **Optional Software Packages**

Besides the basic package, STEELMASTER systems offer many additional modules and extensions such as:

#### STEELDATA

Data filtering, pre-processing, computation

#### STEELGAUGE

System configuration (1...4 gauges)

### PROFILES

For squares, hexagons, flats, special profiles

#### • REBAR

For rebar with various geometries

#### SPC

For SPC statistics, configurable

### STEELHOST

Standard protocol for ETHERNET TCP/IP

### STEELDATABASE

For post production viewing and archiving (to be installed on external PC's)

### • REMOTE STEELMASTER

For networking via ETHERNET TCP/IP, with up to 10 independent PC workstations

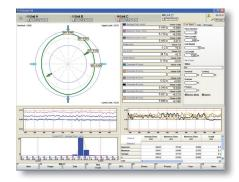
#### • POLYGON / EPM / FPS

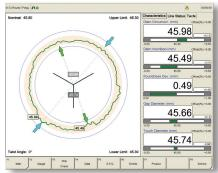
**EPM** and **FPS** method and software (with 3 axes only).

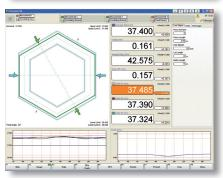
ZUMBACH's EPM and FPS algorithms and software (pat. pend.) solve many problems.

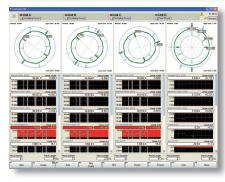
**EPM** (Enhanced Profile Measurement) can measure and calculate non-symmetrics polygonal or any irregular product. The screen presents the product in an almost 1:1 real shape on the operator screen. The effective roundness RON<sub>t</sub> (by ISO definition) gets calculated for any deviation from round.

**FPS** (Full Profile Synthesis) is an optional module, especially important for round or hexagonal bars rolled in 3-roll blocks. It provides 2-point and 3-point diameter values and in particular the DT and GT values which are essential for quick setting of 3-roll blocks.

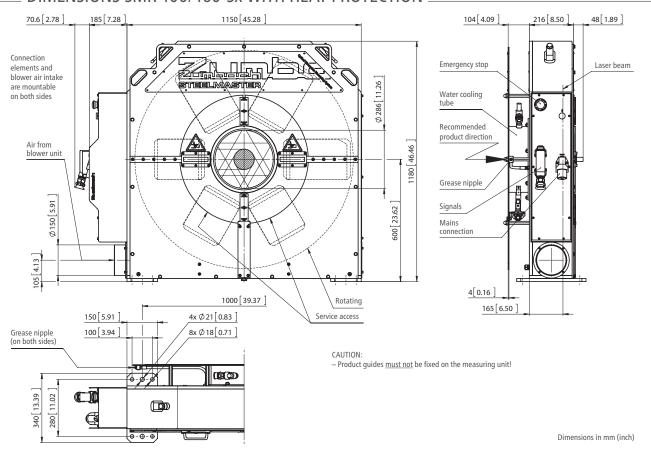








### DIMENSIONS SMR 100/160-Sx WITH HEAT PROTECTION \_



### MAIN DATA

Model	STEELMASTER SMR 100-Sx	STEELMASTER SMR 160-Sx
Measuring field	100 mm (4 in.)	160 mm (6.3 in.)
Product diameter *	4 up to approx. 80 mm	4 up to approx. 135 mm
	(.16 up to approx. 3.2 in.)	(.16 up to approx. 5.3 in.)
No. of measuring heads (axes)	1, 2 or 3, depending on model	
Measuring rate	2000 measurements/s, each axis	
Resolution	+/- 0.001mm (.00004in.)	
Accuracy (Repeatability)	+/- 0.01 mm (.0004 in.)	
Annroy time for 1 profile in		

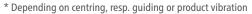
Approx. time for 1 profile in ...

... rotating mode: 1 axis = 0.3 s2 axes = 0.15 s

3 axes = 0.11 s

... static mode: 0.5 ms (screen update = 0.5 s)

Power consumption  $3 \times 400 \,\text{V} \sim \text{and} \ 1 \times 110...230 \,\text{V} \sim$ ,  $50/60 \,\text{Hz}$ , approx.  $4.1 \,\text{kVA}$  Weight (without heat protection)  $400 \,\text{kg}$  (882 lbs.)  $465 \,\text{kg}$  (1.025 lbs.)



• All technical data are subject to change without notice.



### WORLDWIDE CUSTOMER SERVICE AND SALES OFFICES

Zumbach Electronic AG, SWITZERLAND (H.Q.), sales@zumbach.ch Zumbach Electronic S.A., BELGIUM, sales@zumbach.be Zumbach do Brasil Ltda, BRAZIL, vendas@zumbach.com.br Zumbach Electronic Co. Ltd., CHINA P.R., sales@zumbach.com.cn Zumbach Bureau France, FRANCE, ventes@zumbach.com.fr Zumbach Electronic GmbH, GERMANY, verkauf@zumbach.de

Zumbach Electronic India Pvt. Ltd., INDIA, sales@zumbachindia.com Zumbach Electronic Srl, ITALY, zumit@zumbach.it Zumbach Electronica S.L., SPAIN, gestion@zumbach.es Zumbach Electronics Far East, TAIWAN, zumfareast@giga.net.tw Zumbach Electronics Ltd., UK, sales@zumbach.co.uk Zumbach Electronics Corp., USA, sales@zumbach.com



